

Timbues & Puerto San Martín Terminals

San Lorenzo port area

Choose the Terminal you want to check, then clic



LDC Timbues (Dreyfus Timbues)



Alto Paran



Noble Timbues



Cargill (Quebracho



Terminal 6 North



Cargill Fertilizers (Mosaic)



Terminal 6 South



Petrobras









Alfred Toenfer (FL Tránsito)

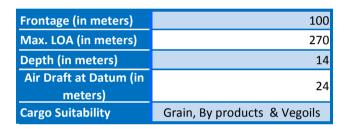
Bunge (Pampa)

Runge (Demna



Louis Dreyfus Commodities

	General Info
Owners	LDC Argentina S.A.
Location	Paraná River - Km 464
Berth	Port side





LDC - Dreyfus Timbues

Port Facilities	Silo - Belt conveyor - Pipeline - Tanks
POIL Facilities	3110 - Beit conveyor - Fipeline - Tanks

Loading rates	
Grain	1800 Mt x Hour
By Products	1400 Mt x Hour
Vegetable Oil	800 Mt x Hour

Cargoes Loaded	
Soyabeans	
Soyabean Meal	
Soyabean Oil	

Working time		
Monday to Friday	From 0700 hs to 1900 hs	
Saturday	From 0600 hs to 1200 hs	
Shift	6 Hours	
Remaining times are considered as overtime		

Fresh Water	Bunker / Slop operations
Not available at berth	Only at Roads (by barge)

Stowage	Factors
Wheat	43/44
Maize	44/45
Soyabeans	48/49
Soya Hull P.	54/55
SBM LP	55/56
SBM HP	53/54





	General Info
Owners	Noble Argentina S.A.
Location	Paraná River - Km 462
Berth	Port Side

Frontage (in meters)	1	60
Max. LOA (in meters)	2	75
Depth (in meters)	14	1,6
Air Draft at Datum (in meters)		24
Cargo Suitability	Grain & Vegoils	



Noble S.A. - Noble Timbues

Port Facilities	Silo - Belt conveyor - Pipeline - Tanks
Port Facilities	Silo - Beit Collveyor - Pipellile - Taliks

Loading rates	
Grain	1600 Mt x Hour
Vegoils	1000 Mt x Hour

Cargoes Loaded
Wheat
Soyabean
Sorghum
Maize

Working time	
Monday to Friday	From 0700 hs to 1900 hs
Saturday	From 0600 hs to 1200 hs
Shift	6 Hours
Remaining times are considered as overtime	

Fresh Water	Bunker / Slop operations
Not available at berth	Only at Roads (by barge)

Stowage Factors	
46	
45/46	











General Info	
Owners	Terminal 6 S.A.
Location	Paraná River - Km 456
Berth	Port Side

Frontage (in meters)	161
Max. LOA (in meters)	270
Depth (in meters)	12,2
Air Draft at Datum (in meters)	25
Cargo Suitability	Grain, By products & Vegoils



Terminal 6 - North

Port Facilities	Silo - Belt conveyor - Pipeline - Tanks

Loading rates	
Grain	1200 Mt x Hour
By Products	1000 Mt x Hour
Vegetable Oil	500 Mt x Hour

Cargoes Loaded
Corn
Wheat

Wheat Soyabean Soyabean Oil Sunflower Cottonseed

Working time	
Monday to Friday	From 0700 hs to 1900 hs
Saturday	From 0600 hs to 1200 hs
Shift	6 Hours
Remaining times are considered as overtime	

Fresh Water	Bunker / Slop operations
Not available at berth	Only at Roads (by barge)

Stowage Factors	
Wheat	44/45
Maize	45/46
Soyabeans	47/48
Soya Hull P.	60/61
SBM LP	56/57
SBM HP	52/53
SFMP	60



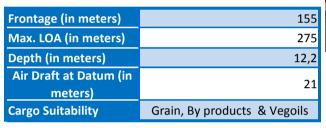








General Info	
Owners	Terminal 6 S.A.
Location	Paraná River - Km 456
Berth	Port Side





Terminal 6 - South

Port Facilities	Silo - Belt conveyor - Pipeline - Tanks

Loading rates		
Grain	1000 Mt x Hour	
By Products	800 Mt x Hour	
Vegetable Oil	650 Mt x Hour	

Cargoes Loaded
Corn
Wheat
Soyabean
Soyabean Oil
Sunflower
Cottonseed

Working time			
Monday to Friday	From 0700 hs to 1900 hs		
Saturday From 0600 hs to 1200 hs			
Shift 6 Hours			
Remaining times are considered as overtime			

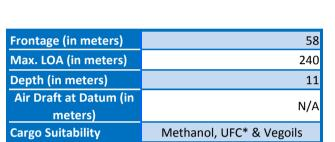
Fresh Water	Bunker / Slop operations
Available	Only at Roads (by barge)

Stowage Factors				
Wheat	44/45			
Maize	45/46			
Soyabeans	47/48			
Soya Hull P.	60/61			
SBM LP	56/57			
SBM HP	52/53			
SFMP 60				





General Info		
Owners	Alto Paraná S.A.	
Location	Paraná River - Km 455	
Berth	Port Side	





Alto Paraná

Port Facilities	Pipeline - Tanks

Loading rates		
Methanol	170/250 Mt x Hour	
UFC	160 Mt x Hour	
Vegoils	550 Mt x Hour	

Cargoes Loaded

Methanol

UFC

Vegoils

Biodiesel

Working time		
Monday to Friday	From 0700 hs to 1900 hs	
Saturday	From 0600 hs to 1200 hs	
Shift	6 Hours	
Remaining times are considered as overtime		

Fresh Water	Bunker / Slop operations	
Not available at berth	Only at Roads (by barge)	

UFC: Urea Formaldehyde Resin

<u>Vegoils & Biodiesel:</u> Arrangements have been made to use this berth for exporting vegetable oils from Terminal 6 Terminal & Cargill SACI terminal.





General Info	
Owners	Cargill Grain & Oilseed Supp.
Location	Paraná River - Km 454,4
Berth	Port Side





Cargill S.A.C.I. - Quebracho

Port Facilities	Silo - Belt conveyor - Pipeline - Tanks

Loading rates	
Grain	1800 Mt x Hour
By Products	1400 Mt x Hour
Vegetable Oil	900 Mt x Hour

Corn Wheat Soyabean

Cargoes Loaded

Soyabean Soyabean Oil Sunflower Cottonseed

Working time	
Monday to Friday	From 0700 hs to 1900 hs
Saturday	From 0600 hs to 1200 hs
Shift	6 Hours
Remaining times are considered as overtime	

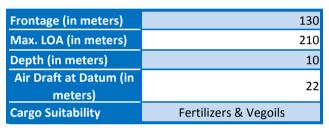
Fresh Water	Bunker / Slop operations
Not available at berth	Only at Roads (by barge)

Stowage Factors		
Wheat	43/44	
Maize	45/46	
Soyabeans	47/48	
Soya Hull P.	59	
SBM LP	56/57	
SBM HP	53/54	
SFMP	60	





General Info	
Owners	Mosaic de Argentina S.A.
Location	Paraná River - Km 454
Berth	Port Side





Cargill Fertilizers - Mosaic

Port Facilities	Silo - Belt conveyor

Loading / Discharging rates	
Fertilizers	300 Mt x Hour (Load)
Fertilizers	3000/4000 Mt x Day (Discharge)
Vegoils	550 Mt x Hour

Cargoes Loaded
Fertilizers
Vegoils

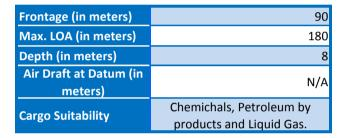
Working time	
Monday to Friday	From 0600 hs to 1800 hs
Saturday	From 0600 hs to 1200 hs
Shift	6 Hours
Remaining times are considered as overtime	

Fresh Water	Bunker / Slop operations
Not available at berth	Only at Roads (by barge)



PETROBRAS

General Info	
Owners	Petrobras Energia S.A.
Location	Paraná River - Km 451,4
Berth	Port Side





Petrobras

Port Facilities	Pipeline - Tanks
-----------------	------------------

Loading / Discharging rates	
Chemicals	200 Mt x Hour
Nafta	400 Mt x Hour
Gas	200 Mt x Hour

Cargoes Loaded
Chemicals
Nafta
Gas

Worki	ng time
Monday to Friday	From 0600 hs to 1800 hs
Saturday Shift	From 0600 hs to 1200 hs
Shift	6 Hours
Remaining times are considered as overtime	

Fresh Water	Bunker / Slop operations
Not available at berth	Only at Roads (by barge)





General Info	
Owners	Nidera S.A.
Location	Paraná River - Km 451
Berth	Port Side



Frontage (in meters)	150
Max. LOA (in meters)	250
Depth (in meters)	14
Air Draft at Datum (in meters)	22
Cargo Suitability	Grain, By products & Vegoils

Nidera

Port Facilities	Silo - Belt conveyor - Pipeline - Tanks

Loading rates	
Grain	2400 Mt x Hour
By Products	1600 Mt x Hour
Vegetable Oil	900 Mt x Hour

Cargoes Loaded

Corn Wheat Soyabean Soyabean Oil Sunflower Cottonseed

Working time	
Monday to Friday	From 0700 hs to 1900 hs
Saturday	From 0600 hs to 1200 hs
Shift	6 Hours
Remaining times are considered as overtime	

Fresh Water	Bunker / Slop operations
Available	Only at Roads (by barge)

Stowage Factors	
Wheat	43/44
Maize	45
Soyabeans	47/48
Soya Hull P.	56
SBM LP	59/60
SBM HP	53/54
SFMP	58





General Info	
Owners	Alfred C. Toepfer International
	S.A.
Location	Paraná River - Km 449,5
Berth	Port Side



Frontage (in meters)	150
Max. LOA (in meters)	230
Depth (in meters)	10
Air Draft at Datum (in meters)	24
Cargo Suitability	Grain, By products & Vegoils

Toepfer S.A. - El Tránsito

Port Facilities	Silo - Belt conveyor - Pipeline - Tanks
1 Of Cladifica	one benedetite of the familie

. Loading rates	
Grain	1000 Mt x Hour
By Products	650 Mt x Hour
Vegetable Oil	950 Mt x Hour

Cargoes Loaded Corn Wheat Soyabean Soyabean Oil Sunflower Cottonseed

Working time		
Monday to Friday	From 0700 hs to 1900 hs	
Saturday	From 0600 hs to 1200 hs	
Shift	6 Hours	
Remaining times are considered as overtime		

Fresh Water	Bunker / Slop operations
Available	Only at Roads (by barge)

Stowage Factors	
Wheat	45
Maize	45
Soyabeans	48
Sunflower Seed	80
Sorghum	48,5





General Info		
Owners	Bunge Argentina S.A.	
Location	Paraná River - Km 449	
Berth	Port Side	



Frontage (in meters)	125
Max. LOA (in meters)	270
Depth (in meters)	12,2
Air Draft at Datum (in	25,7
meters)	25,7
Cargo Suitability	Grain, By products & Vegoils

Bunge S.A. - Pampa

Port Facilities	Pipeline - Grain Elevator

Loading rates	
Grain	2000 Mt x Hour
By Products	1600 Mt x Hour
Vegetable Oil	500 Mt x Hour

Cargoes Loaded
Corn
Wheat
Soyabean
Soyabean Oil
Sunflower

Cottonseed

Working time	
Monday to Friday	From 0700 hs to 1900 hs
Saturday	From 0600 hs to 1200 hs
Shift	6 Hours
Remaining times are considered as overtime	

Fresh Water	Bunker / Slop operations
Not Available	Only at Roads (by barge)

Stowage Factors	
Wheat	43
Maize	45/46
Soyabeans	48
SBMP LP	53
SBM HP	53/54
SBM LP	56/57
SBM 42	59





General Info	
Owners	Bunge Argentina S.A.
Location	Paraná River - Km 448,5
Berth	Port Side



Frontage (in meters)	125
Max. LOA (in meters)	235
Depth (in meters)	14
Air Draft at Datum (in meters)	23,85
Cargo Suitability	Grain, By products & Vegoils

Bunge S.A. - Dempa

Port Facilities	Tanks - Pipeline - Grain Elevator
1 Of Cladificion	ranno riponno Grani Elevato.

Loading rates	
Grain	2000 Mt x Hour
By Products	1200 Mt x Hour
Vegetable Oil	600 Mt x Hour

Cargoes Loaded	
Corn	
Wheat	
Soyabean	
Soyabean Oil	
Sunflower	
Cottonseed	

Working time	
Monday to Friday	From 0700 hs to 1900 hs
Saturday	From 0600 hs to 1200 hs
Shift	6 Hours
Remaining times are considered as overtime	

Fresh Water	Bunker / Slop operations
Not Available	Only at Roads (by barge)

Stowage Factors	
Wheat	43
Maize	45/46
Soyabeans	48
SBMP LP	53
SBM HP	53/54
SBM LP	56/57
SBM 42	59